K.I.H.E. SOCIETY'S MAHARASHTRA COLLEGE OF ARTS, SCIENCE & COMMERCE, MUMBAI-400008.

ONLINE ADMISSIONS NOTICE For Junior College XII ARTS, SCIENCE & COMMERCE Academic Year-2021-22.

The Regular Students of XI ARTS, SCI.& COM. Classes of 2020-21, they are required to pay the Fees for XII ARTS, SCIENCE, & COMMERCE Classes online only, due to Covid-19, Situation in Maharashtra State.

- 1. All the Students will get the message on their Registered Mobile No. from College, (Registered Mobile No. Which is Registered for XI Admission last Year i.e.20-21.)
- 2. After getting the message the students are required to pay the fees online, as per given the instruction sheet.(Instruction Sheet given below) & also available on College website-www.maharashtracollege.org) @ Online Admissions 2021-22.
- 3. If, due to change of Mobile No. Some Students will not get the Message they are require to send the request for change of Mobile No. on mentioned e.mail.ID--junioradmissioncommittee@gmail.com
- 4. If, any other query / problem Students are require to send email on abovementioned email ID

SCHDULE OF ADMISSIONS

Admissions for CLASS	Messages Receiving date from College for Payment of Fees	Payment to be Made Online
XII ARTS	25-05-2021	25-05-2021 TO 29-5-2021
XII COMMERCE	27-05-2021	27-05-2021 TO 31-05-2021
XII SCIENCE	29-05-2021 & 30-05-2021	29-05-2021 TO 03-06-2021

For Any Help or Query regarding Admission Process:-

Contact:-

Main In-Charge-(Supervisor)Mr. Suresh Gupta-9892197519

Admission Committee Chairman Mr. Arshad Shaikh -9619718840

For Arts Faculty:-Mrs. Ayesha Ansari- 9869424634

For Commerce Faculty- Ms. Lubna Ansari- 9920214607

For Science Faculty-Dr.Bindu Panicker-9819631875

I.T.Incharge- Dr. Farzana Chandiwala-9029993452


Guidelines for Online Admission Process for Academic Year 2021-2022 MAHARASHTRA COLLEGE OF ARTS, SCIENCE & COMMERCE, MUMBAI-400008. FOR ONLINE ADMISSIONS OF XII ARTS, SCIENCE & COMMERCE

PAYMENT PROCESS		
Step 1	You will receive a link of Payment from College as per Schedule via SMS, click on that link.	
Step 2	Enter your registered mobile number on which you will receive an OTP	
Step 3	Enter the OTP and proceed for payment. Payment of fees, as appeared in the box, can be made using Credit / Debit Card, Net banking etc. as shown on the payment gateway.	
Step 4	A confirmation message will be displayed after successful payment of fees.	
Step 5	To view/ print the receipt: Click go to home page → payment history→ detail receipt → print. Also, the receipt will be sent to your registered email id.	
Step 6	Admission will be confirmed only when you make the payment	




STEPS FOR SY/TY ONLINE FEES PAYMENT PROCESS

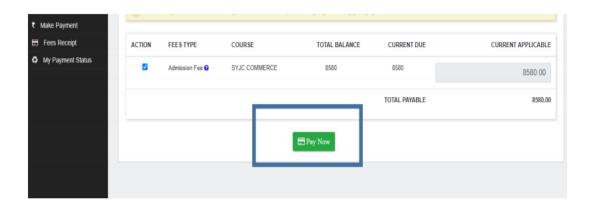
VISIT <u>www.feepayr.com</u>, Select Institute type as College and Enter your Mobile Number



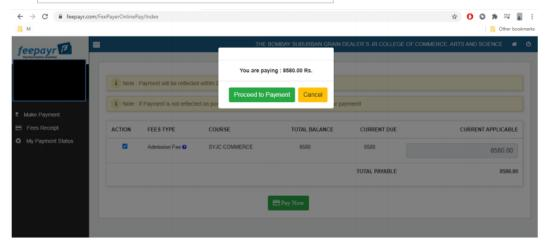
Enter Received OTP



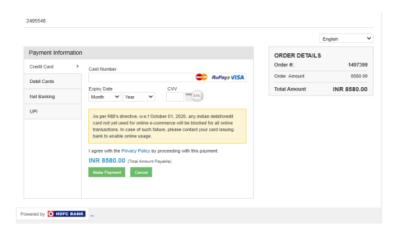
Click on Pay now



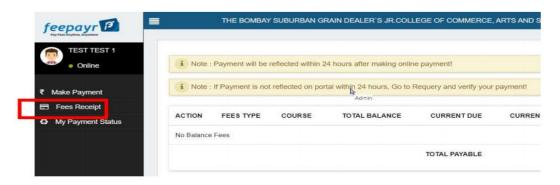
Click on proceed to payment



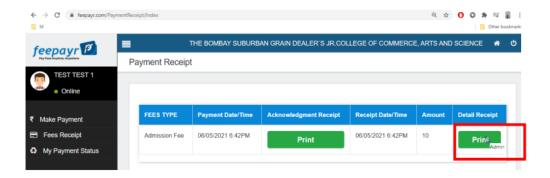
Enter Bank Details



Click on Fees Receipt



Click on Print (Detail Receipt)



THANK YOU